# DELLI\* OPTIPLEX\*790

TECHNICAL GUIDEBOOK
INSIDE THE OPTIPLEX 790

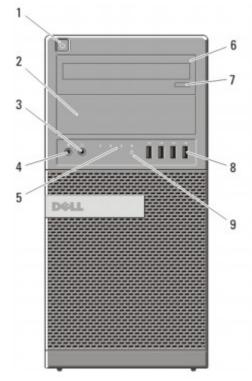



### **TABLE OF CONTENTS**

### **OVERVIEW**

Mini Tower Computer (MT) View	3-4
Desktop Computer (DT) View	5-6
Small Form Factor Computer (SFF) View	7-8
Ultra Small Form Factor Computer (USFF) View	9-10
MARKETING SYSTEM CONFIGURATIONS	
Operating System, Chipset	11
Processor	12
Memory	13
Drives and Removable Storage, System Expansion Slots	14-15
Graphics/Video Controller	16
External Ports/Connectors	16
Communications—Network Adapter (NIC)	17
Audio and Speakers, Keyboard and Mouse	17
Security, Service and Support, Software	18
DETAILED ENGINEERING SPECIFICATIONS	
System Dimensions (Physical)	19
System Expansion Slots	19
System Level Environmental and Operating Conditions	20
Power	21-22
Audio	23
Communications	24-27
Graphics/Video Controller	28-29
Hard Drives	30-38
Optical Drive	39-40
BIOS Defaults	41
Chassis Enclosure and Ventilation Requirements	42
Acoustic Noise Emission Information	43-46

# MINI TOWER COMPUTER (MT) VIEW

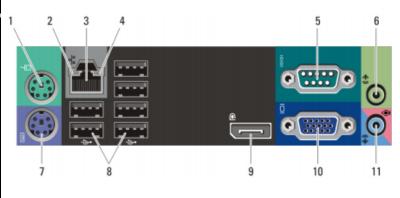





FR	ONT VIEW		
1	Power Button, Power Light	6	Optical Drive (optional)
2	Optical Drive Bay (optional)	7	Optical Drive Eject Button
3	Headphone Connector	8	USB 2.0 Connectors (4)
4	Microphone Connector	9	Drive Activity Light
5	Diagnostic Lights (4)		

BACK VIEW			
10	Power Supply Diagnostic Light	14	Expansion card slots(4)
11	Power Supply Diagnostic Button	15	Security cable slot
12	Power Connector	16	Padlock Ring
13	Back Panel Connectors		

BACK PANEL CONNECTORS			
1	Mouse Connector	7	Keyboard Connector
2	Link Integrity Light	8	USB Connectors (6)
3	Network Connector	9	Display Port Connector
4	Network Activity Light	10	VGA Connector
5	Serial connector	11	Line-in/Microphone connector
6	Line-out Connector		

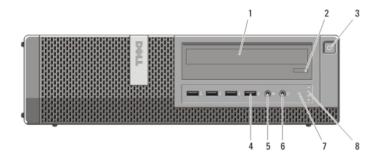


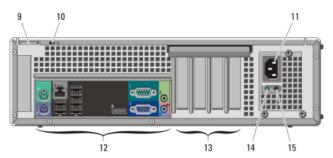
# MINI TOWER COMPUTER (MT) VIEW



Number	Name	Number	Name
1	Internal speaker connector(INT_SPKR)	13	PCI connector(SLOT3)
2	Front IO connector(FRONTPANEL)	14	PCI-e 4x connector(SLOT4)
3	Thermal sensor connector(THRM_2)	15	Intrusion switch connector(INTRUDER)
4	SATA 0 connector(SATA0)	16	System fan connector(FAN_HDD)
5	SATA 1 connector(SATA1)	17	P2 power connector(12V_PWRCONN)
6	SATA 2 connector(SATA2)	18	Processor connector(N/A)
7	SATA 3 connector(SATA3)	19	CPU fan connector(FAN_CPU)
8	Internal USB connector(INT_USB)	20	Memory connectors(DIMM1, DIMM2, DIMM3, DIMM4)
9	Buzzer(BEEP)	21	Power switch connector(PWR_SW)
10	LPC debug connector(LPC_DEBUG)	22	Battery connector(BATTERY)
11	PCI-e 16x connector(SLOT1)	23	P1 power connector(POWER)
12	PCI-e 1x connector(SLOT2)		

# DESKTOP COMPUTER (DT) VIEW

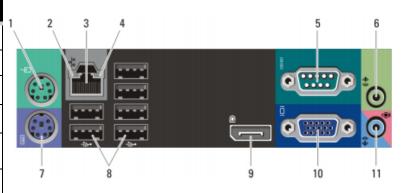




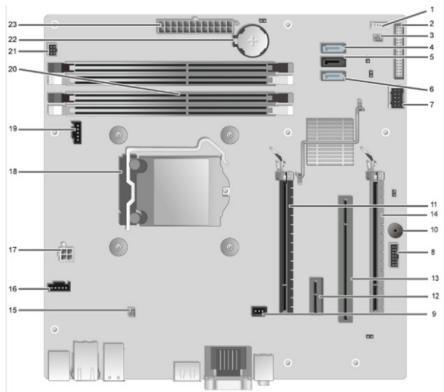
FRO	FRONT VIEW			
1	Optical Drive	5	Microphone Connector	
2	Optical Drive Eject Button	6	Headphone Connector	
3	Power Button, Power Light	7	Drive Activity Light	
4	USB Connectors (4)	8	Diagnostic Lights (4)	

ВА	CK VIEW		
9	Padlock Ring	13	Expansion card slots(4)
10	Security cable slot	14	Power Supply Diagnostic Light
11	Power Connector	15	Power Supply Diagnostic Button
12	Back Panel Connectors		

BA	BACK PANEL CONNECTORS			
1	Mouse Connector	7	Keyboard Connector	
2	Link Integrity Light	8	USB Connectors (6)	
3	Network Connector	9	Display Port Connector	
4	Network Activity Light	10	VGA Connector	
5	Serial connector	11	Line-in/Microphone connector	
6	Line-out Connector			

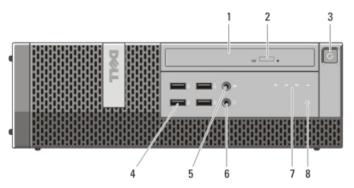


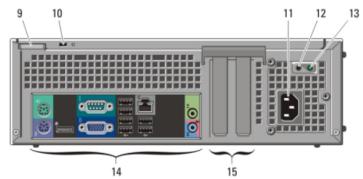
# DESKTOP COMPUTER (DT) VIEW



Number	Name	Number	Name
1	Internal speaker connector(INT_SPKR)	13	PCI connector(SLOT3)
2	Front IO connector(FRONTPANEL)	14	PCI-e 4x connector(SLOT4)
3	Thermal sensor connector(THRM_2)	15	Thermal sensor connector(THRM_1)
4	SATA 0 connector(SATA0)	16	System fan connector(FAN_HDD)
5	SATA 1 connector(SATA1)	17	P2 power connector(12V_PWRCONN)
6	SATA 2 connector(SATA2)	18	Processor connector(N/A)
7	Internal USB connector(INT_USB)	19	CPU fan connector(FAN_CPU)
8	LPC debug connector(LPC_DEBUG)	20	Memory connectors(DIMM1, DIMM2, DIMM3, DIMM4)
9	Intrusion switch connector (INTRUDER)	21	Power switch connector(PWR_SW)
10	Buzzer(BEEP)	22	Battery connector(BATTERY)
11	PCI-e 16x connector(SLOT1)	23	P1 power connector(POWER)
12	PCI-e 1x connector(SLOT2)		

# SMALL FORM FACTOR COMPUTER (SFF) VIEW

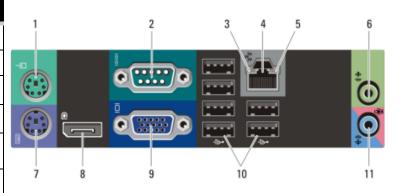




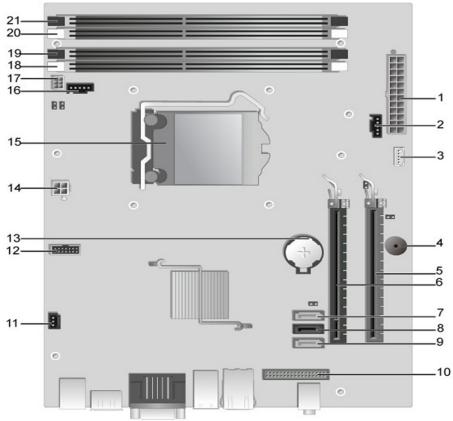
FR	FRONT VIEW		
1	Optical Drive	5	Microphone Connector
2	Optical Drive Eject Button	6	Headphone Connector
3	Power Button, Power Light	7	Diagnostic Lights (4)
4	USB 2.0 Connectors (4)	8	Drive Activity Light

BA	CK VIEW		
9	Padlock Ring	13	Power Supply Diagnostic Light
10	Security cable slot	14	Back Panel Connectors
11	Power Connector	15	Expansion card slots(2)
12	Power Supply Diagnostic Button		

ВА	BACK PANEL CONNECTORS			
1	Mouse Connector	7	Keyboard Connector	
2	Serial connector	8	Display Port Connector	
3	Link Integrity Light	9	VGA Connector	
4	Network Connector	10	USB Connectors (6)	
5	Network Activity Light	11	Line-in/Microphone connector	
6	Line-out Connector			

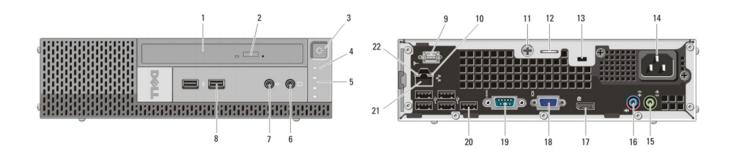


# SMALL FORM FACTOR COMPUTER (SFF) VIEW



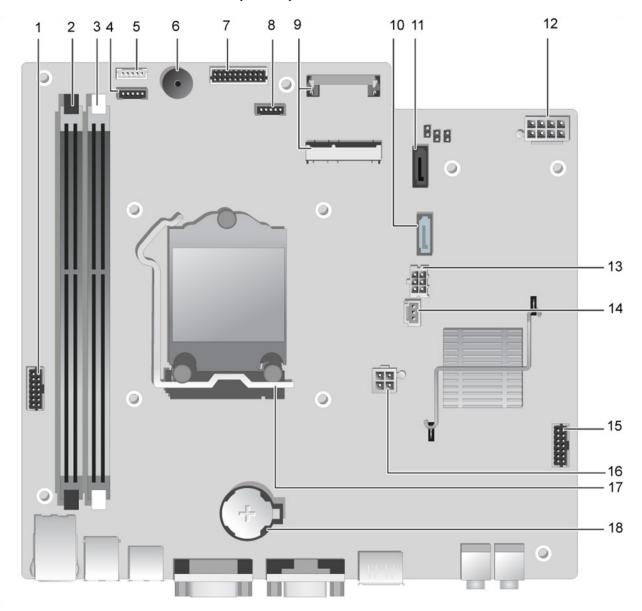
Number	Name	Number	Name
1	P1 power connector(POWER)	12	LPC debug connector(LPC_DEBUG)
2	System fan connector(FAN_HDD)	13	Battery connector(BATTERY)
3	Internal speaker connector(INT_SPKR)	14	P2 power connector(12V_PWRCONN)
4	Buzzer(BEEP)	15	Processor connector(N/A)
5	PCI-e 4x connector(SLOT2)	16	CPU fan connector(FAN_CPU)
6	PCI-e 16x connector(SLOT1)	17	Power switch connector(PWR_SW)
7	SATA 2 connector(SATA2)	18	Memory connector(DIMM3)
8	SATA 1 connector(SATA1)	19	Memory connector(DIMM1)
9	SATA 0 connector(SATA0)	20	Memory connector(DIMM4)
10	Front IO connector(FRONTPANEL)	21	Memory connector(DIMM2)
11	Intrusion switch connector(INTRUDER)		

# ULTRA SMALL FORM FACTOR COMPUTER (USFF) VIEW



FR	FRONT VIEW				BACK VIEW				
1	Optical Drive	5	Diagnostic Lights (4)	9	Wi-Fi Antenna (optional)	16	Line-in/ Microphone		
2	Optical Drive Eject Button	6	Headphone Connector				Connector		
	•	7	Missashana Ossasashan	10	Network Activity Light	17	Display Port Connector		
3	Power Button, Power Light	1	Microphone Connector	11	Captive Thumbscrew	18	VGA Connector		
4	Drive Activity Light	8	USB Connectors (2)	<u> </u>	<u>'</u>				
				12	Padlock Ring	19	Serial Connector		
				13	Security Cable Slot	20	USB Connectors (5)		
				14	Power Connector	21	Network Connector		
				15	Line-Out Connector	22	Link Integrity Light		

# SMALL FORM FACTOR COMPUTER (USFF) VIEW



Number	Name	Number	Name
1	Front panel connector(FRONTPANEL)	10	SATA 1 connector(SATA_1)
2	Memory connector(DIMM_2)	11	SATA 0 connector(SATA_0)
3	Memory connector(DIMM_1)	12	P1 power connector(POWER1)
4	CPU fan connector(FAN_CPU)	13	HDD-ODD power connector (HDD_ODD_POWER)
5	Internal speaker connector(INT_SPKR)	14	Intrusion switch connector(INTRUDER)
6	Buzzer(BEEP)	15	LPC debug connector(LPC_DEBUG)
7	Front IO connector(F_USB_AUDIO)	16	P2 power connector(12V_PWRCONN)
8	System fan connector(FAN_HDD)	17	Processor connector(N/A)
9	Mini-PCI socket(PCIE_MINICARD)	18	Battery connector(BATTERY)

# **MARKETING SYSTEM CONFIGURATIONS**

NOTE: Offerings may vary by country. For more information regarding the configuration of your computer, click Start>Help and Support and select the option to view information about your computer.

### **OPERATING SYSTEM**

	МТ	DT	SFF	USFF	
Windows 7® operating system	Microsoft® Winderies), Microsoft® Winderierosoft® Winderier	ows 7® Home Bas ows 7® Home Bas ows 7® Home Prei ows 7® Profession ows 7® Ultimate (3 ows 7 Starter SP1(	ic SP1 (32 and 64 bit), 32 and 64 bit), 32 and 64 bit), 32 bits),	bit) (select coun-	
Windows Vista® operating system	Windows Vista® Home Basic SP2 (32 bits), Windows Vista® Business SP2 (32 and 64 bit), Windows Vista® Ultimate SP2 (32 bit)				
Windows XP® operating system	Basic Driver supp	port only via Dell.co	om		
Other FreeDOS for (N-series), Ubuntu® Linux version 10.10 (China only)					
OS Media Support	Optional				

### **CHIPSET**

	MT	DT	SFF	USFF			
Chipset	Intel Q65 Express Chipset						
Non-volatile memory on chipset							
BIOS Configuration SPI (Serial Peripheral Interface)	64Mbit (8MB) and 16Mbit(2MB)located at SPI_FLASH on chipset						
TPM 1.2 Security Device (Trusted Platform Module) <sup>1</sup>	18KB located at TPM1.2 on chipset						
Non-TPM	Available in select countries						
NIC EEPROM	LOM configuration contained within SPI_FLASH – no dedicated LOM EEPROM						

### DELL™ OPTIPLEX™ 790 TECHNICAL GUIDEBOOK - V 1.6

### **PROCESSOR**

NOTE: Global Standard Products (GSP) are a subset of Dell's relationship products that are managed for availability and synchronized transitions on a worldwide basis. They ensure the same platform is available for purchase globally. This allows customers to reduce the number of configurations managed on a worldwide basis, thereby reducing their costs. They also enable companies to implement global IT standards by locking in specific product configurations worldwide. The following GSP processors identified below will be made available to Dell customers.

NOTE: Processor numbers are not a measure of performance. Processor availability subject to change and may vary by region/country.

	МТ	DT	SFF	USFF
Intel® Quad Core Processors				
Intel® Core™ i7 2600 / 3.40GHz, 8M, VT-x, VT-d, TXT (vPro™), 95W	X-GSP	X-GSP	X-GSP	
Intel® Core™ i7 2600S / 2.80GHz, 8M, VT-x, VT-d, TXT (vPro™), 65W				X-GSP
Intel® Core™ i5 2500 / 3.30GHz, 6M, VT-x, VT-d, TXT (vPro™), 95W	X-GSP	X-GSP	X-GSP	
Intel® Core™ i5 2500S / 2.70GHz, 6M, VT-x, VT-d, TXT (vPro™), 65W				X-GSP
Intel® Core™ i5 2400 / 3.10GHz, 6M, VT-x, VT-d, TXT (vPro™), 95W	X-GSP	X-GSP	X-GSP	
Intel® Core™ i5 2400S / 2.50GHz, 6M, VT-x, VT-d, TXT (vPro™), 65W				X-GSP
Intel® Dual Core Processors				
Intel® Core™ i3 2120 / 3.30GHz, 3M, VT-x, 65W	Х	х	х	х
Intel® Core™ i3 2100 / 3.10GHz, 3M, VT-x, 65W	Х	х	Х	х
Intel® Pentium Processors (after July 2011)				
IPP G850 SANDY BRIDGE Q-0 3MB 2c FCLGA 2.9GHz 65W HD GRAPHICS 2000 QS	Х	х	х	х
IPP G840 SANDY BRIDGE Q-0 3MB 2c FCLGA 2.8GHZ 65W HD GRAPHICS 2000 QS	Х	х	х	х
IPP G620 SANDY BRIDGE Q-0 3MB 2c FCLGA 2.6GHZ 65W HD GRAPHICS 2000 QS	Х	х	х	х

### **MEMORY**

NOTE: Memory modules should be installed in pairs of matched memory size, speed, and technology. If the memory modules are not installed in matched pairs, the computer will continue to operate, but with a slight reduction in performance. The entire 16-GB memory range is available to 64-bit operating systems.

	МТ	DT	SFF	USFF		
Type: DDR3 Synch DRAM Non-ECC Memory	1333MHz					
DIMM Slots	4	4	4	2		
DIMM Capacities	Up to 4GB	Up to 4GB	Up to 4GB	Up to 4GB		
Minimum Memory	1GB	1GB	1GB	1GB		
Maximum System Memory	16GB <sup>1</sup>	16GB <sup>1</sup>	16GB <sup>1</sup>	8GB <sup>1</sup>		
Memory configurations						
16GB <sup>1</sup> DDR3, 1333MHz, (4 DIMM)	Х	X	X			
8GB <sup>1</sup> DDR3, 1333MHz, (2 DIMM)	Х	Х	Х	Х		
4GB <sup>1</sup> DDR3, 1333MHz, (2 DIMM)	Х	Х	Х	Х		
4GB <sup>1</sup> DDR3, 1333MHz, (1 DIMM)				Х		
3GB DDR3, 1333MHz, (2 DIMM)	×	X	X	Х		
2GB DDR3, 1333MHz, (1 DIMM)	Х	Х	Х	Х		
1GB DDR3, 1333MHz, (1 DIMM)	Х	Х	Х	Х		

<sup>13</sup> 

### DELL™ OPTIPLEX™ 790 TECHNICAL GUIDEBOOK - V 1.6

### DRIVES AND REMOVABLE STORAGE

	MT	DT	SFF	USFF
Bays:				
5.25-inch bay (External Optical)	2	1	1 (slim-line)	1 (slim-line)
Hard Drives Supported (Internal and External)	2	1	1	1
Optical Drives Supported	2	1	1	1
Interface:				
SATA 2.0	3	2	2	1
SATA 3.0	1	1	1	1
3.5" Hard Drives:				
1TB <sup>1</sup> SATA 7200 RPM HDD	Х	Х	Х	
500GB <sup>1</sup> SATA 7200 RPM HDD	Х	Х	Х	
320GB <sup>1</sup> SATA 7200 RPM HDD	Х	Х	Х	
250GB <sup>1</sup> SATA 7200 RPM HDD	Х	Х	Х	
2.5" Hard Drives:				
500GB <sup>1</sup> SATA 7200 RPM HDD	Х	Х	Х	Х
500GB <sup>1</sup> SATA 7200 RPM Hybrid HDD	Х	Х	Х	Х
320GB <sup>1</sup> with and without FIPS Full DISK EnCRYPTION SATA HDD (available after May19, 2011)	Х	Х	х	Х
250GB <sup>1</sup> SATA 7200 RPM HDD	Х	Х	Х	Х
128GB <sup>1</sup> SATA Solid State Drive HDD	Х	Х	Х	Х

### DRIVES AND REMOVABLE STORAGE

	MT	DT	SFF	USFF			
Optical Drive: (SFF/USFF require slim-line optical drive)							
DVD+/-RW <sup>2</sup>	SATA 1.5Gbit/s	SATA 1.5Gbit/s	SATA 1.5Gbit/s	SATA 1.5Gbit/s			
DVD-ROM <sup>3</sup>	SATA 1.5Gbit/s	SATA 1.5Gbit/s	SATA 1.5Gbit/s	SATA 1.5Gbit/s			
Media Card Reader:							
Dell 19 in 1 Media Card Reader	Х	Х					

NOTE: Dell 19 in 1 Media Card Reader is supported via a F5 to F3 bracket on the MT and DT

### SYSTEM EXPANSION SLOTS

NOTE: See Detailed Engineering Specifications for supported voltage, maximum wattage and card dimensions.

NOTE: Add in card location and priority: PCI: 1394; PCIe x16: GFX, USB 3.0, Serial, Parallel/Serial, NIC, Wireless; PCIe x4: GFX, USB 3.0, Serial, Parallel/Serial, NIC, Wireless; PCIe x1: USB 3.0, Serial, Parallel/Serial, NIC, Wireless

	MT	DT	SFF	USFF
PCI Slot(s): number of	1	1		
PCle x16 Slot: number of	1	1	1	
PCIe x16 (wired x4)Slot: number of	1	1	1	
PCIe x1 Slot: number of	1	1		
miniPCle connector: number of				1
Serial ATA (SATA)	4	3	3	2

<sup>&</sup>lt;sup>1</sup> For hard drives, GB means 1 billion bytes; actual capacity varies with preloaded material and operating environment and will be less.

<sup>&</sup>lt;sup>2</sup> Discs burned with this drive may not be compatible with some existing drives and players; using DVD+R media provides maximum compatibility.

<sup>&</sup>lt;sup>3</sup> DVD-ROM drives may have write-capable hardware that has been disabled via firmware modifications.

### GRAPHICS/VIDEO CONTROLLER

NOTE: MT supports full height card, DT supports low profile card. SFF supports low profile card.

	MT	DT	SFF	USFF	
Intel HD Graphics [with Celeron/Pentium class CPU-GPU combo] Intel HD Graphics 2000[with iCore Dual/Quad core class CPU-GPU combo]		Integrate	d on CPU		
Enhanced Graphic/Video Options					
1GB AMD RADEON HD 6450 with DP and DVI		Optional card			
512MB AMD RADEON HD 6350 with dual DVI or dual VGA (adapters convert to dual DVI or dual VGA)		Optional card			

### **EXTERNAL PORTS/CONNECTORS**

NOTE: MT supports full height card, DT supports low profile card. SFF supports low profile card.

See chassis diagrams section for port/connector locations	MT	DT	SFF	USFF		
USB 2.0 (1 internal on MT and DT)	4 Front, 6 Rear 2 Front, Rear					
Serial		1 F	Rear			
Parallel/2nd Serial via optional PClex1 card	Optional FH card					
2nd Serial via optional PClex1 card		Optional LP card				
Network Connector (RJ-45)		1 F	Rear			
PS/2	2 Rear					
1394 Controller via optional PCI card	Optional FH card	Optional LP card				
USB 3.0 via optional PClex1 card	Optional FH card					
Video:						
VGA		1 R	ear			
DisplayPort		1 R	ear			
Audio:						
Line in for microphone	1 Front					
Line in for microphone or stereo	1 Rear					
Line out for headphones or speakers		1 Front	, 1 Rear			

### DELL™ OPTIPLEX™ 790 TECHNICAL GUIDEBOOK - V 1.6

### COMMUNICATIONS - NETWORK ADAPTER (NIC)

NOTE: MT supports full height card, DT supports low profile card. SFF supports low profile card.

	MT	DT	SFF	USFF
Intel® 82579LM Gigabit <sup>1</sup> Ethernet LAN 10/100/1000 (Remote Wake Up, PXE support and Intel Active Management Technology support)	Integrated on system board			
Broadcom NetXtreme 10/100/1000 PCle Gigabit Networking Card	Optional via add-in card			

<sup>&</sup>lt;sup>1</sup> This term does not connote an actual operating speed of 1 Gb/sec. For high speed transmission, connection to a Gigabit Ethernet server and network infrastructure is required.

### **COMMUNICATIONS - WIRELESS**

	MT	DT	SFF	USFF
Dell Wireless 1520 PCIe WLAN card (802.11n)	Optional via add-in card			
Dell Wireless 1520 half miniPCle WLAN card (802.11n)				Optional

### **AUDIO AND SPEAKERS**

	MT	DT	SFF	USFF
Realtek ALC269Q High Definition Audio Codec	Integrated on system board			
Internal Dell Business Audio Speaker Optional				
Dell AX210 2.0 Desktop Speakers	Optional			
Dell AX510/AX510PA Flat Panel Soundbar Speakers		Opti	onal	

### **KEYBOARD AND MOUSE**

	MT	DT	SFF	USFF	
Dell USB Entry Keyboard (Ruby) with optional palmrest	Standard				
Dell Multimedia Pro Keyboard	Optional				
Dell Smartcard Keyboard	Optional				
Dell USB Optical Mouse	Standard				
Dell Laser Mouse	Optional				

### DELL™ OPTIPLEX™ 790 TECHNICAL GUIDEBOOK - V 1.6

### **SECURITY**

	MT	DT	SFF	USFF
Trusted Platform Module (TPM) 1.2 <sup>1</sup>	Integrated on system board			
Chassis Intrusion Switch	Optional			
Dell Smartcard Keyboard	Optional			
Chassis lock slot and loop support		Stan	dard	

<sup>&</sup>lt;sup>1</sup>TPM is not available in all countries. Depending on your country regulations, No-TPM system boards will be made available.

### SERVICE AND SUPPORT

NOTE: For more details on Dell Service Plans please to go to: www.dell.com/service/service plans

	MT	DT	SFF	USFF
3 Year Warranty <sup>1</sup> Next Business Day On-site <sup>2</sup> (3-3-3)	Standard			
ProSupport Optional				

<sup>&</sup>lt;sup>1</sup> For a copy of our guarantees or limited warranties, please write Dell USA L.P., Attn: Warranties, One Dell Way, Round Rock, TX 78682. For more information, visit www.dell.com/warranty.

### **SOFTWARE**

	MT	DT	SFF	USFF	
Dell Client Manager	Available via Dell.com				
Dell Data Protection/Access (DDPA)	Standard				
Norton 2010 Internet Security	30 Day Trial or Optional Subscription			n	
McAfee 10 SecurityCenter	30 Day Trial or Optional Subscription			n	

<sup>&</sup>lt;sup>2</sup> Service may be provided by third-party. Technician will be dispatched if necessary following phone-based troubleshooting. Subject to parts availability, geographical restrictions and terms of service contract. Service timing dependent upon time of day call placed to Dell. U.S. only.

# **DETAILED ENGINEERING SPECIFICATIONS**SYSTEM DIMENSIONS (PHYSICAL)

NOTE: System Weight and Shipping Weight is based on a typical configuration and may vary based on PC configuration. A typical configuration includes: integrated graphics, one hard drive, one optical drive, and one diskette drive.

	MT	DT	SFF	USFF
Chassis Volume (liters)	26.27	15.06	8.38	3.70
Chassis Weight (pounds/kilograms)	19.55 / 8.87	16.67 / 7.56	12.57 / 5.70	7.20 / 3.27
Chassis Dimensions: (HxWxD)				
Height (inches/centimeters)	14.17 / 36	14.17 / 36	11.42 / 29	9.32 / 23.67
Width (inches/centimeters)	6.89 / 17.5	4.02 / 10.2	3.65 / 9.26	2.56 / 6.5
Depth (inches/centimeters)	16.42 / 41.7	16.14 / 41	12.28/31.2	9.44 / 24
Shipping Weight (pounds/kilograms - includes packaging materials)	23.45 / 10.64	20.03 / 9.09	15.2 / 6.89	9.56/ 4.34
Packaging Parameters (HxWxD)				
Height (inches/centimeters)	21.31/54.13	21.31 / 54.13	19.25/48.90	19.13/48.59
Width (inches/centimeters)	18.75/47.63	18.75/47.63	15.81/40.16	14.38/36.53
Depth (inches/centimeters)	14.09 / 35.79	10.84/27.53	10.19/25.88	9.63/24.46

### SYSTEM EXPANSION SLOTS

	МТ	DT	SFF	USFF
PCI Slot (Voltage supported 3.3V/5V/12V/-12V)	1	1		
Height (inches/centimeters)	4.376 / 11.115	2.731 /6.89		
Length (inches/centimeters)	6.6 / 16.765	6.6/16.765		
Maximum Wattage	25W	25W		
PCIex16 Slot (BLUE) (Voltage supported 3.3V/12V)	1	1	1	
Height (inches/centimeters)	ches/centimeters) 4.376 / 11.115		2.731 /6.89	
Length (inches/centimeters)	6.6/ 16.765	6.6 /16.765	6.6 /16.765	
Maximum Wattage	35W	35W	35W	
PClex16 wired as x4 Slot (BLACK) (Voltage supported 3.3/12V)	1	1	1	
Height (inches/centimeters)	4.376 / 11.115	2.731 /6.89	2.731 /6.89	
Length (inches/centimeters)	6.6 / 16.765	6.6 /16.765	6.6/16.765	
Maximum Wattage	25W	25W	25W	
PCIe x1 Slot (Voltage supported 3.3V/12V)	1	1		
Height (inches/centimeters)	4.376 / 11.115	2.731 / 6.89		
Length (inches/centimeters)	4.5 / 11.44	4.5 / 11.44		
Maximum Wattage	10W	10W		
Mini PCle x1 Slot				1

<sup>\*</sup> Card length can be longer than standard Half-Length Card but cannot be a Full-Length Card.

# SYSTEM LEVEL ENVIRONMENTAL AND OPERATING CONDITIONS

		MT	DT	SFF	USFF	
Temperature						
Operating		10° to 35° C (50° to 95° F)				
Non-Operating (Storage)			-40° to 65° C	(-40° to -149°	F)	
Relative Humidity		2	20% to 80% (r	non-condensir	ng)	
Maximum vibration						
Operating		0.25 G at 3 to 200 Hz at 0.5 octave/min				
Non-Operating		0.5 G at 3 to 200 Hz at 1 octave/min				
Maximum Shock						
Operating	Во	Bottom half-sine pulse with a change in velocity of 50.8 cm/sec (20 inches/sec)				
Non-Operating	27	27-G faired square wave with a velocity change of 508 cm/sec (200 inches/sec)				
Maximum Altitude						
Operating		-15.2 to 3048 m (-50 to 10,000 ft)				
Non-Operating		-15	5.2 to 10,668 r	n (–50 to 35,0	00 ft)	

### **POWER**

NOTE: These form factors utilize a more efficient Active Power Factor Correction (APFC) power supply. Dell recommends only Universal Power Supplies (UPS) based on Sine Wave output for APFC PSUs, not an approximation of a Sine Wave, Square Wave, or quasi-Square Wave. If you have questions, please contact the manu-

	N	MT DT		T	S	USFF	
<u>-</u>	APFC	EPA	APFC	EPA	APFC	EPA	EPA
Power Supply Watt- age	265W	265W High Efficiency	250W	250W High Efficiency	240W	240W High Efficiency	200W High Efficiency
AC input Voltage Range	90 – 264Vac	90 – 264Vac	90 – 264Vac	90 – 264Vac	90 – 264Vac	90 – 264Vac	90 – 264Vac
AC input current (low ac range/high AC range)	5.0A / 2.5A	5.0A / 2.5A	4.4A / 2.2A	4.4A / 2.2A	4.0A / 2.0A	4.0A / 2.0A	2.9A / 1.45A
AC input Frequency	47HZ / 63HZ	47HZ / 63HZ	47HZ / 63HZ	47HZ / 63HZ	47HZ / 63HZ	47HZ / 63HZ	47 – 63 Hz
AC holdup time (80% load)	16MSEC	16MSEC	16MSEC	16MSEC	16MSEC	16MSEC	16 ms
Average Efficiency (Energy Star 5.0 Compliant)		87 – 90 – 87% @ 20 – 50 – 100% load		87 – 90 – 87% @ 20 – 50 – 100% load		87 – 90 – 87% @ 20 – 50 – 100% load	87 – 90 – 87% @ 20 – 50 – 100% load
Typical Efficiency (Active PFC)	65%		65%		65%		N/A
DC parameters							
+3.3v output	10.0A	10.0A	7.0 A	7.0 A	3.5A	3.5A	N/A
+5.0v output	13A	13A	15A	15A	11A	11A	N/A
+12.0v output	12VA/17A; 12VB/9A	12VA/17A; 12VB/9A	17.8A	17.8A	17A	17A	+12VA - 12.5 A & +12VB - 6.0 A Note: +12VB Rated at 0.4A when in Standby Mode.
+5.0v auxiliary output	4.0A	4.0A	4.0	4.0	4.0A	4.0A	N/A
-12.0v output	0.5A	0.5A	0.5A	0.5A	0.5A	0.5A	0.1 A
Max total power	265W	265W	255W	255W	235W	235W	200W
Max combined +3.3v / +5.0v power	90W	90W	90W	90W	60W	60W	N/A
Max combined 12.0v power (note: only if more than one 12v rail)	240W	240W	N/A	N/A	N/A	N/A	200W
BTUs/h (based on PSU max wattage)	904 BTU	904 BTU	853 BTU	853 BTU	819 BTU	819 BTU	682 BTU
Power Supply Fan	80*25mm	80*25mm	80*20/25m m	80*20/25m m	60*25mm	60*25mm	N/A
Compliance:							
1watt requirement	Yes	Yes	Yes	Yes	Yes	Yes	Yes
Blue Angel Compliant	Yes	Yes	Yes	Yes	Yes	Yes	Yes
Climate Savers / 80Plus Compliant	No	Yes	No	Yes	No	Yes	Yes
FEMP (CECP) Standby Power Compliant	Yes	Yes	Yes	Yes	Yes	Yes	Yes

### DELL™ OPTIPLEX™ 790 TECHNICAL GUIDEBOOK - V 1.6

### **POWER**

NOTE: These form factors utilize a more efficient Active Power Factor Correction (APFC) power supply. Dell recommends only Universal Power Supplies (UPS) based on Sine Wave output for APFC PSUs, not an approximation of a Sine Wave, Square Wave, or quasi-Square Wave. If you have questions, please contact the manufacture to confirm the output type.

3.0v CMOS battery (Typ	3.0v CMOS battery (Type and estimated battery life)							
Brand	Туре	Voltage	Composition	Life				
PANASONIC	CR-2302L/BE	3V	Lithium	Continuous Discharge Under 15 kΩ Load to 2.5V End-Voltage. 20°C±2°C.1183Hrs. or Longer.1133Hrs.or Longer after 12 months.				
MITSUBISHI	CR2302	3V	Lithium	Continuous Discharge Under 15 k $\Omega$ Load to 2.0V End-Voltage. 20 $^{\circ}$ C±2 $^{\circ}$ C.1000Hrs. or Longer.970Hrs.or Longer after 12 months. 0 $^{\circ}$ C±2 $^{\circ}$ C. 910Hrs. or Longer.890Hrs.or Longer after 12 months.				

## AUDIO

INTEGRATED REALTEK ALC269Q HIGH DEFINITION AUDIO	MT	DT	SFF	USFF
High Definition Stereo support	Х	Х	Х	Х
Number of channels			2	
Number of Bits / Audio resolution		16, 20, and 2	24-bit resolution	on
Sampling rate (recording/playback)	Support	44.1K/48K/96	6K/192 kHz sa	mple rates
Signal to Noise Ratio	98 dB	DAC outputs	, 90 dB for AD	C inputs
Analog Audio	Х	Х	Х	Х
Dolby Digital				
тнх				
Digital out (S/PDIF)				
Audio Jack Impedance				
Microphone		40K ohn	n~60K ohm	
Line-In		40K ohn	n∼60K ohm	
Line-Out	100~150 ohm			
Headphone	1~4 ohm			
Internal Speaker Power Rating		2Watt (peak) /	1Watt (avera	ge)

# COMMUNICATIONS - NETWORK ADAPTER (NIC)

NOTE: MT supports full height card, DT supports low profile card. SFF supports low profile card.

INTEGRATED INTEL® 82579 GIGABIT1 ETHERNET LAN 10/100/1000	МТ	DT	SFF	USFF	
External Connector Type	RJ45				
Data Rates supported		10/100/1	000 Mbps		
Controller Details					
Controller bus architecture	PCIe-bas		or S0 state, SME wer state	Bus for Sx	
Integrated memory		Ν	I/A		
Data transfer mode (example Bus-Master DMA)	N/A				
Power consumption (full operation per data rate connection speed)		711mV	V (Max.)		
Power consumption (standby operation)	227mW (Max.)				
IEEE standards compliance (example 802.1P)	802.3				
Hardware Certifications (example FCC, B, GS mark)		N	I/A		
Boot ROM Support	EEPROM (located in SPI)				
Network Transfer Mode (example Full Duplex, Half Duplex)					
Network Transfer Rate (example 10BASE-T (half-duplex) 10 Mbps 10BASE-T (full-duplex) 20 Mbps 100BASE-TX (half-duplex) 100 Mbps 100BASE-TX (full-duplex) 200 Mbps 1000BASE-T (full-duplex) 2000 Mbps	10 Mb (full/half-duplex) 100 Mb (full/half-duplex) 1000 Mb (full-duplex)				

# COMMUNICATIONS - NETWORK ADAPTER (NIC) (CONT.)

INTEGRATED INTEL® 82579 GIGABIT1 ETHERNET LAN 10/100/1000 (CONT.)	MT	DT	SFF	USFF	
Environmental					
Operating temperature	0° C to 85° C (32° F to 185° F)				
Operating humidity	20% to 80% (non-condensing)				
Operating System Driver Support	Windows XP, Windows Vista SP2,Windows 7				
Manageability (examples WOL, PXE)	WOL, PXE 2.1				
Management Capabilities Alerting	Intel® Standard Manageability				

<sup>&</sup>lt;sup>1</sup> This term does not connote an actual operating speed of 1 Gb/sec. For high speed transmission, connection to a Gigabit Ethernet server and network infrastructure is required.

### **COMMUNICATIONS - INTEGRATED LAN**

NOTE: MT supports full height card, DT supports low profile card. SFF supports low profile card.

Broadcom NetXtreme 10/100/1000 PCIe Gigabit <sup>1</sup> Networking Card	MT	DT	SFF	USFF		
Connector Type		RJ45				
Data Rates supported	10	/100/1000 Mb	ps Half/Full d	uplex		
Controller Details						
Controller bus architecture (example PCle 1.0a x1)		PCle	c1.0a x1			
Integrated memory		64KBytes R	X, 8KBytes T	X		
Data transfer mode (example Bus-Master DMA)		Bus-Ma	aster DMA			
Power consumption (full operation per data rate connection speed)		2.84W (860	0mA @ +3.3V	)		
Power consumption (standby operation)		Less that	an 300mW			
IEEE standards compliance (example 802.1P)		802.3, 802.2	, 802.3x, 802.	1p		
Hardware Certifications (example FCC, B, GS mark)		FCC B, \	VCCI B, CE			
Boot ROM Support			No			
Network Transfer Mode (example Full Duplex, Half Duplex)		Full Duplex/Half Duplex				
Network Transfer Rate (example 10BASE-T (half-duplex) 10 Mbps 10BASE-T (full-duplex) 20 Mbps 100BASE-TX (half-duplex) 100 Mbps 100BASE-TX (full-duplex) 200 Mbps 1000BASE-T (full-duplex) 2000 Mbps	100BA 100BA 1000B	10BASE-T (full-duplex) 20 Mbps Max* 100BASE-TX (half-duplex) 100 Mbps Max 100BASE-TX (full-duplex) 200 MbpsMax 1000BASE-T (full-duplex) 2000 Mbps Max * Depends on the system environment.				

<sup>&</sup>lt;sup>1</sup> This term does not connote an actual operating speed of 1 Gb/sec. For high speed transmission, connection to a Gigabit Ethernet server and network infrastructure is required.

# COMMUNICATIONS - INTEGRATED LAN (CONT.)

BROADCOM NETXTREME 10/100/1000 PCIE GIGABIT¹ NETWORKING CARD (CONT.)	МТ	DT	SFF	USFF		
Environmental						
Operating temperature		0° C to 55° C (32° F - 131° F)				
Operating humidity		5% ~ 85% (non-condensing)				
Operating System Driver Support	Ultimate,	Windows® 7, Windows® XP, Windows Vista@ Ultimate, Windows Vista® Business 32 bit/64 b Windows Vista Home Basic, Linux				
Manageability (examples WOL, PXE)		WOL, PXE2.1, ACPI				
Management Capabilities Alerting (example ASF 2.0)		None				

<sup>&</sup>lt;sup>1</sup> This term does not connote an actual operating speed of 1 Gb/sec. For high speed transmission, connection to a Gigabit Ethernet server and network infrastructure is required.

### DELL™ OPTIPLEX™ 790 TECHNICAL GUIDEBOOK - V 1.6

### **COMMUNICATIONS - WIRELESS**

NOTE: Native DisplayPort on system is not supported with optional wireless card on the DT and SFF chassis.

DELL WIRELESS 1520 PCIE MINI PCIE WLAN CARD (802.11N)	МТ	DT	SFF	USFF		
External Connector Type	(	Custom WLAN An	tenna Connector			
Controller Details						
Controller bus architecture	Electrically compatible with the PCI Express Base Specification v1.1 (x1 lane) and PCIe v1.0a.					
WLAN standards supported	8	02.11a, 802.11b,	802.11g, 802.11n			
802.11b Data Rates supported		11, 5.5, 2,	1 Mbps			
802.11a Data Rates supported	54, 48, 36, 24, 18, 12, 9, 6 Mbps					
802.11g Data Rates supported		54, 48, 36, 24, 18	3, 12, 9, 6 Mbps			
802.11n Data Rates supported	300, 270, 243, 240, 180, 150, 144, 135, 130, 120, 117, 115.5 90, 86.667, 72.2, 65, 60, 57.8, 45, 43.3, 30, 28.9, 21.7, 15, 14.7.2 Mbps					
Encryption	WEP 64-bit and 128-bit, TKIP, AES-CCMP 128-bit					
Operating temperature	0 to +70 °C					
Operating humidity	Max Operating Humidity 85 %					
Operating System Driver Support	Wind	ows 7, Windows >	(P 32/64, Vista 32/	/64		

### **COMMUNICATIONS - USB 3.0 ADD-IN CARD**

NOTE: MT supports full height (FH) cards and DT and SFF supports low profile (LP) cards.

USB 3.0 PORT PCIE ADD-IN CARD	МТ	DT	SFF	USFF	
Connector Type		PCI Ex	press Gen. 2.0	0 X1	
Controller Details					
Controller bus architecture (example PCIe 1.0a x1)	PCI Express one lane (x1)				
Chipset	NEC μPD720200				
IO Ports		2 *	USB3.0 port		
Power Consumption		U	Inder 30 mA		
Connector		US	SB 3.0 A Type		
Full height USB3.0 add-in card	Optional				
Half height USB3.0 add-in card	Optional				
OS Support	Win XP, Win Vista and Win 7				

### **COMMUNICATIONS - SERIAL / PARALLEL PORT PCIE ADD-IN CARD**

NOTE: MT supports full height (FH) cards and DT and SFF supports low profile (LP) cards.

Serial / Parallel port PCIE add-in card	MT	DT	SFF	USFF	
Connector Type	RS-232 and IEEE1284				
Data Rates supported	50bps ~115.2Kbps (Serial) &Maximum 1.8MBp(Parallel				
Controller Details					
Controller bus architecture (example PCIe 1.0a x1)	PCI Express one lane (x1)				
Driver Support	Microsoft Client XP/Vista/7 (X86/X64) Microsoft Server 2000/2003/2008 (X86/X64) Microsoft Embedded XP Embedded/POS Ready 2009 Embedded System 2009 Linux Linux 2.4.x/2.6.x DOS DOS				
Full height Serial / Parallel add-in card	Optional				
Environment					
Operation Temperature	0 to 60°C (32 to 140°F)				
Operation Humidity	5 to 95% RH				
Storage Temperature		-20 to 85°C (-	4 to 185°F)		

### COMMUNICATIONS - SERIAL PORT PCIE ADD-IN CARD

NOTE: MT supports full height (FH) cards and DT and SFF supports low profile (LP) cards.

Serial port PCIE add-in card	MT	DT	SFF	USFF	
Connector Type	RS-232				
Data Rates supported	50bps ~115.2Kbps				
Controller Details	•				
Controller bus architecture (example PCIe 1.0a x1)	PCI Express one lane (x1)				
Driver Support	Microsoft Client XP/Vista/7 (X86/X64) Microsoft Server 2000/2003/2008 (X86/X64) Microsoft Embedded XP Embedded/POS Read 2009/ Embedded System 2009 Linux Linux 2.4.x/2.6.x DOS DOS				
Half height Serial add-in card	Optional				
Environment					
Operation Temperature	0 to 60°C (32 to 140°F)				
Operation Humidity	5 to 95% RH				
Storage Temperature		-20 to 85°C	(-4 to 185°F)		

### **GRAPHICS/VIDEO CONTROLLER**

NOTE: MT supports full height card, DT supports low profile card. SFF supports low profile card.

Onboard Graphics.  1. Intel HD Graphics [with Celeron/Pentium class CPU-GPU combo]  2. Intel HD Graphics 2000 [with iCore Dual/Quad core class CPU-GPU combo]	МТ	DT	SFF	USFF	
Bus Type	Integrated				
GPU core clock	Gen6 Cor		Graphics /HD Gr B50MHz	raphics 2000	
Frame Buffer Memory (onboard and shared) Size and Speed	Depends of		ystem memory( ystem Memory)		
Overlay Planes			Yes		
Maximum Color Depth	32 bit				
Maximum Vertical Refresh Rate	75 Hz				
Multiple Display Support			Yes		
Operating Systems Graphics/ Video API Support		OpenGL 3	.0/DirectX 10.1		
Supported Resolutions and Max Refresh Rates (Hz) (Note: Analog and/ or digital)	Up to	. 1920x1200	600 @ 60Hz (D @ 60Hz (DVI & 6 @ 75Hz (VGA	HDMI)	
External Connectors		VGA, [	DisplayPort		
<u>DisplayPort</u>					
Bus Type		С	DPC		
Maximum supported resolution	Up to 2560x1600 @ 60Hz				
Maximum power consumption			N/A		
External connectors		Disp	playPort		
DisplayPort Audio Support			Yes		

<sup>&</sup>lt;sup>1</sup> Up to 1.7 GB of system memory may be allocated to support integrated graphics, depending on operating system, system memory size and other factors.

<sup>&</sup>lt;sup>2</sup> DVI and VGA can be used concurrently for multi-monitor display in DOS. The DisplayPort controller does not support multi-monitor display in DOS <sup>3</sup> Populating a discrete graphics card in the x16 slot disables onboard video.

# GRAPHICS/VIDEO CONTROLLER (CONT.)

1GB AMD RADEON™ HD6450	MT	DT	SFF		
Bus Type (example integrated or PCle x16)	PCIEx16				
GPU core clock		625Mhz			
Frame Buffer Memory (onboard and shared) Size and Speed		800Mhz			
Maximum power consumption		20W			
Overlay Planes		Yes			
Maximum Color Depth		32-bit			
Maximum Vertical Refresh Rate	85Hz				
Multiple Display Support	Yes				
Operating Systems Graphics/ Video API Support		DX11 and OpenGL3	3		
Supported Resolutions and Max Refresh Rates (Hz) (Note: Analog and/or digital)	Dual-Link DVI Max: 2560 x 1600/32bpp @ 75Hz DispalyPort Max: 2560 x 1600/32bpp @ 75Hz VGA Max : 1920x1440/32bpp @ 75Hz Min : 640x480/8bpp @ 60Hz				
External connectors		1 DVI-I and 1 DisplayF	ort		
DisplayPort Audio Support		Yes			
Dimensions of full height card inches/centimeters (L x H)	6.6 x 4.7	/ 16.764 x 12.0			
Dimensions of low profile card inches/centimeters (L x H)	6.6 x 3.35 / 16.764 x 8.5				
Environmental Operating Conditions (Non-Condensing):					
Operating Temperature Range	10°-50° C				
Relative Humidity Range	5-90% RH				
Altitude Range		0-20,000 ft.			

512MB AMD RADEON™ HD6350	МТ	DT	SFF		
Bus Type (example integrated or PCle x16)	PCIEx16				
GPU core clock		650Mhz			
Frame Buffer Memory (onboard and shared) Size and Speed		800Mhz			
Maximum power consumption		20W			
Overlay Planes		Yes			
Maximum Color Depth	32-bit				
Maximum Vertical Refresh Rate	85Hz				
Multiple Display Support	Yes				
Operating Systems Graphics/ Video API Support		DX11 and OpenGL	3		
Supported Resolutions and Max Refresh Rates (Hz) (Note: Analog and/or digital)	DVI Max : 1920x1200/32bpp @ 75Hz VGA Max: 1920x1440/32bpp @ 75Hz Min : 640x480/8bpp @ 60Hz				
External connectors	1	DMS59 (DVI x2 or VG	A x2)		
Dimensions of full height card inches/centimeters (L x H)	6.6 x 2.731	/ 16.764 x 6.936			
Dimensions of low profile card inches/centimeters (L x H)		6.6 x 2.731 / 1	6.764 x 6.936		
Environmental Operating Conditions (Non-Condensing):					
Operating Temperature Range	10°-50° C				
Relative Humidity Range	5-90% RH				
Altitude Range		0-20,000 ft.			

### HARD DRIVES

3.5" 1TB SATA 7200 RPM HDD				
Capacity (bytes) 1,000,204,886,016				
Dimensions inches (W x D x H)	5.87 x 4 x 1			
Interface type and Maximum speed	Up to 6Gb/s (SATA 3.0) Up to 3Gb/s (SATA 2.0)			
Internal buffer size	32 MB			
Average Seek Time	8.5 ms			
Rotational Speed	7200 rpm			
Logical Blocks 1,953,525,168				
Power Source				
Power Consumption (reference only)	Idle 5.0W, Active 10.0W(running IOmeter utility)			
Spin Up Current (reference only)	5V (1A) ,12V (2A)			
Environmental Operating Conditions (Non-Condensing):				
Temperature Range	5°C to 60°C			
Relative Humidity Range	20% to 80% non-condensing			
Maximum Wet Bulb Temperature	29°C			
Altitude Range	-50 ft to 10000 ft			
Environmental Non-Operating Conditions (Non-Condensing):				
Temperature Range	-40°C to 65°C			
Relative Humidity Range	10% to 90% non-condensing			
Maximum Wet Bulb Temperature	38°C			
Altitude Range	-50 ft to 35000 ft			

<sup>&</sup>lt;sup>1</sup> For hard drives, GB means 1 billion bytes; actual capacity varies with preloaded material and operating environment and will be less.

3.5" 500GB SATA 7200 RPM HDD				
Capacity (bytes)	500,107,862,016			
Dimensions inches (W x D x H)	5.87 x 4 x 1			
Interface type and Maximum speed	Up to 6Gb/s (SATA 3.0) Up to 3Gb/s (SATA 2.0)			
Internal buffer size	16 MB			
Average Seek Time	8.5 ms			
Rotational Speed	7200 rpm			
Logical Blocks	976,773,168			
Power Source				
Power Consumption (reference only)	Idle 5.0W, Active 10.0W(running IOmeter utility)			
Spin Up Current (reference only)	5V (1A) ,12V (2A)			
Environmental Operating Conditions (Non-Condensing):				
Temperature Range	5°C to 60°C			
Relative Humidity Range	20% to 80% non-condensing			
Maximum Wet Bulb Temperature	29°C			
Altitude Range	-50 ft to 10000 ft			
Environmental Non-Operating Conditions (Non-Condensing):				
Temperature Range	-40°C to 65°C			
Relative Humidity Range	10% to 90% non-condensing			
Maximum Wet Bulb Temperature	38°C			
Altitude Range	-50 ft to 35000 ft			

<sup>&</sup>lt;sup>1</sup> For hard drives, GB means 1 billion bytes; actual capacity varies with preloaded material and operating environment and will be less.

3.5" 320GB SATA 7200 RPM HDD				
Capacity (bytes)	320,072,933,376			
<b>Dimensions</b> inches (W x D x H)	5.87 x 4 x 1			
Interface type and Maximum speed	Up to 6Gb/s (SATA 3.0) Up to 3Gb/s (SATA 2.0)			
Internal buffer size	16 MB			
Average Seek Time	8.5 ms			
Rotational Speed	7200 rpm			
Logical Blocks	625,142,448			
Power Source				
Power Consumption (reference only)	Idle 5.0W, Active 10.0W(running IOmeter utility)			
Spin Up Current (reference only)	5V (1A) ,12V (2A)			
Environmental Operating Conditions (Non-Condensing):				
Temperature Range	5°C to 60°C			
Relative Humidity Range	20% to 80% non-condensing			
Maximum Wet Bulb Temperature	29°C			
Altitude Range	-50 ft to 10000 ft			
Environmental Non-Operating Conditions (Non-Condensing):				
Temperature Range	-40°C to 65°C			
Relative Humidity Range	10% to 90% non-condensing			
Maximum Wet Bulb Temperature	38°C			
Altitude Range	-50 ft to 35000 ft			

<sup>&</sup>lt;sup>1</sup> For hard drives, GB means 1 billion bytes; actual capacity varies with preloaded material and operating environment and will be less.

3.5" 250GB SATA 7200 RPM HDD			
Capacity (bytes)	250,059,350,016		
<b>Dimensions</b> inches (W x D x H)	5.87 x 4 x 1		
Interface type and Maximum speed	Up to 6Gb/s (SATA 3.0) Up to 3Gb/s (SATA 2.0)		
Internal buffer size	8 MB		
Average Seek Time	8.5 ms		
Rotational Speed	7200 rpm		
Logical Blocks	488,397,168		
Power Source			
Power Consumption (reference only)	Idle 5.0W, Active 10.0W(running IOmeter utility)		
Spin Up Current (reference only) 5V (1A) ,12V (2A)			
Environmental Operating Conditions (Non-Condensing):			
Temperature Range	5°C to 60°C		
Relative Humidity Range	20% to 80% non-condensing		
Maximum Wet Bulb Temperature	29°C		
Altitude Range	-50 ft to 10000 ft		
Environmental Non-Operating Conditions (Non-Condensing):			
Temperature Range -40°C to 65°C			
Relative Humidity Range	10% to 90% non-condensing		
Maximum Wet Bulb Temperature	38°C		
Altitude Range	-50 ft to 35000 ft		

<sup>&</sup>lt;sup>1</sup> For hard drives, GB means 1 billion bytes; actual capacity varies with preloaded material and operating environment and will be less.

2.5" 500GB SATA 7200 RPM HDD			
Capacity (bytes)	500,107,862,016		
Dimensions inches (W x D x H)	Approximately (3.93 x 2.75 x 0.374 inches)		
Interface type and Maximum speed  Up to 3Gb/s			
Internal buffer size	16 MB		
Average Seek Time	12 ms (Read)		
Rotational Speed	7200 rpm		
Logical Blocks 976,773,168			
Power Source			
Power Consumption (reference only)	Idle 0.7W, Active 3.25W		
Spin Up Current (reference only)	5V (1A)		
Environmental Operating Conditions (Non-Condensing):			
Temperature Range	5°C to 60°C		
Relative Humidity Range	20% to 80% non-condensing		
Maximum Wet Bulb Temperature	29°C		
Altitude Range	-50 ft to 10000 ft		
Environmental Non-Operating Conditions (Non-Condensing):			
Temperature Range	-40°C to 65°C		
Relative Humidity Range	10% to 90% non-condensing		
Maximum Wet Bulb Temperature	38°C		
Altitude Range	-50 ft to 35000 ft		

<sup>&</sup>lt;sup>1</sup> For hard drives, GB means 1 billion bytes; actual capacity varies with preloaded material and operating environment and will be less.

2.5" 500GB SATA 7200 RPM HYBRID HDD				
Capacity (bytes)	500,107,862,016			
<b>Dimensions</b> inches (W x D x H)	Approximately (3.93 x 2.75 x 0.374 inches)			
Interface type and Maximum speed Up to 3Gb/s				
Internal buffer size	16 MB			
Average Seek Time	12 ms (Read)			
Rotational Speed	7200 rpm			
Logical Blocks	976,773,168			
Power Source				
Power Consumption (reference only)	Idle 0.8W, Active 3.25W			
Spin Up Current (reference only)	5V (1A)			
Environmental Operating Conditions (Non-Condensing):				
Temperature Range	5°C to 60°C			
Relative Humidity Range	20% to 80% non-condensing			
Maximum Wet Bulb Temperature	29°C			
Altitude Range	-50 ft to 10000 ft			
Environmental Non-Operating Conditions (Non-Condensing):				
Temperature Range	-40°C to 65°C			
Relative Humidity Range	10% to 90% non-condensing			
Maximum Wet Bulb Temperature	38°C			
Altitude Range	-50 ft to 35000 ft			

<sup>&</sup>lt;sup>1</sup> For hard drives, GB means 1 billion bytes; actual capacity varies with preloaded material and operating environment and will be less.

	AAA A=4			
Capacity (bytes)         320,072,933,376				
<b>Dimensions</b> inches (W x D x H) 5.87 x 4 x 1 (includes s				
Interface type and Maximum speed	Up to 3Gb/s			
Internal buffer size	16 MB			
Average Seek Time	8.5 ms			
Rotational Speed	7200 rpm			
Logical Blocks	625,142,448			
Power Source				
Power Consumption (reference only)	Idle 0.7W, Active 3.25W			
Spin Up Current (reference only)	5V (1A)			
Environmental Operating Conditions (Non-Condensing):				
Temperature Range	5°C to 60°C			
Relative Humidity Range	20% to 80% non-condensing			
Maximum Wet Bulb Temperature	29°C			
Altitude Range	-50 ft to 10000 ft			
Environmental Non-Operating Conditions (Non-Condensing):				
Temperature Range	-40°C to 65°C			
Relative Humidity Range	10% to 90% non-condensing			
Maximum Wet Bulb Temperature	38 <sup>0</sup> C			
Altitude Range	-50 ft to 35000 ft			

<sup>&</sup>lt;sup>1</sup> For hard drives, GB means 1 billion bytes; actual capacity varies with preloaded material and operating environment and will be less.

2.5" 250GB SATA 7200 RPM HDD			
Capacity (bytes)	250,059,350,016		
<b>Dimensions</b> inches (W x D x H)	Approximately (3.93 x 2.75 x 0.374 inches)		
Interface type and Maximum speed	Up to 3Gb/s		
Internal buffer size	16 MB		
Average Seek Time	12 ms (Read)		
Rotational Speed	7200 rpm		
Logical Blocks	488,397,168		
Power Source			
Power Consumption (reference only)	Idle 0.7W, Active 3.25W		
Spin Up Current (reference only)	5V (1A)		
Environmental Operating Conditions (Non-Condensing):			
Temperature Range	5°C to 60°C		
Relative Humidity Range	10% to 90% non-condensing		
Maximum Wet Bulb Temperature	29°C		
Altitude Range	-50 ft to 10000 ft		
Environmental Non-Operating Conditions (Non-Condensing):			
Temperature Range	-40°C to 65°C		
Relative Humidity Range	10% to 90% non-condensing		
Maximum Wet Bulb Temperature	38°C		
Altitude Range	-50 ft to 35000 ft		

<sup>&</sup>lt;sup>1</sup> For hard drives, GB means 1 billion bytes; actual capacity varies with preloaded material and operating environment and will be less.

2.5" 128GB <sup>1</sup> SATA SOLID STATE DRIVE				
Capacity (bytes)	128,035,676,160			
Dimensions inches (W x D x H)	3.94 x 2.75 x 0.374			
Interface type and Maximum speed	Up to 6Gb/s (SATA 3.0) Up to 3Gb/s (SATA 2.0)			
MTBF	1M hours			
Average Seek Time	n/a			
Logical Blocks	250,069,680			
Power Source				
Power Consumption (reference only)	Idle 1W, Active 1.25W			
in Up Current (reference only) 5V (1000mA)				
Environmental Operating Conditions (Non-Condensing):				
Temperature Range	0°C to 70°C			
Relative Humidity Range	10 to 90%			
Maximum Wet Bulb Temperature	29°C			
Altitude Range	-200 to 5,000 m			
Op Shock (@0.5ms)	1,500G			
Environmental Non-Operating Conditions (Non-Condensing):				
Temperature Range -55°C to 95°C				
Relative Humidity Range	5 to 95%			
Maximum Wet Bulb Temperature	38°C			
Altitude Range	-200 to 10,600 m			

<sup>&</sup>lt;sup>1</sup> For hard drives, GB means 1 billion bytes; actual capacity varies with preloaded material and operating environment and will be less.

# OPTICAL DRIVES

DVD +/- RW1	MT	DT	SFF	USFF
External Dimensions inches/centimeters (Without Bezel – W x H x D)	148.2mm(6in)/42mm (2in)/ 190.5 (max)	148.2mm(6in)/42mm (2in)/ 190.5 (max)	128.0 mm (5.04)/ 12.7mm (0.5 in)/ 126.1mm (4.97in)	128.0 mm (5.04)/ 12.7mm (0.5 in)/ 126.1mm (4.97in)
Weight (max) pounds/ kilograms	800g	800g	170g	170g
Interface type and speed	SATA 1.5Gbit/s	SATA 1.5Gbit/s	SATA 1.5Gbit/s	SATA 1.5Gbit/s
Disc Capacity	Standard	Standard	Standard	Standard
Internal buffer size	supplier dependent	supplier dependent	supplier dependent	supplier dependent
Access Times (typical)	supplier dependent	supplier dependent	supplier dependent	supplier dependent
Maximum Data Transfer Ra	ates			
Writes	16x DVD/48x CD	16x DVD/48x CD	8x DVD/ 24x CD	8x DVD / 24x CD
Reads	16x DVD/48x CD	16x DVD/48x CD	8x DVD/ 24x CD	8x DVD/ 24x CD
Power Source				
DC Power Requirements	12V, 5V	12V, 5V	5V	5V
DC Current	1200mA (12V)/ 900mA (5V)	1200mA (12V)/ 900mA (5V)	1000mA	1000mA
	Conditions (Non-Condensing	):		
Operating Temperature Range	5C to 50C	5C to 50C	5C to 50C	5C to 50C
Relative Humidity Range	20% to 80% RH	20% to 80% RH	20% to 80% RH	20% to 80% RH
Maximum Wet Bulb Temperature	29C	29C	29C	29C
Altitude Range	-200 to 3048	-200 to 3048	-200 to 3048	-200 to 3048
Environmental Non-Operating Conditions (Non-Condensing):				
Operating Temperature Range	-40C to 65C	-40C to 65C	-40C to 65C	-40C to 65C
Relative Humidity Range	5% to 95% RH	5% to 95% RH	5% to 95% RH	5% to 95% RH
Maximum Wet Bulb Temperature	38C	38C	38C	38C
Altitude Range	-200 to 10600m	-200 to 10600m	-200 to 10600m	-200 to 10600m

<sup>&</sup>lt;sup>1</sup> Discs burned with this drive may not be compatible with some existing drives and players; using DVD+R media provides maximum compatibility.

DVD-ROM	MT	DT	SFF	USFF
External Dimensions inches/centimeters (Without Bezel – W x H x D)	148.2mm(6in)/42mm (2in)/ 190.5 (max)	148.2mm(6in)/42mm (2in)/ 190.5 (max)	128.0 mm (5.04)/ 12.7mm (0.5 in)/ 126.1mm (4.97in)	128.0 mm (5.04)/ 12.7mm (0.5 in)/ 126.1mm (4.97in)
Weight (max) pounds/ kilograms	750g	750g	165g	165g
Interface type and speed	SATA 1.5Gbit/s	SATA 1.5Gbit/s	SATA 1.5Gbit/s	SATA 1.5Gbit/s
Disc Capacity	Standard	Standard	Standard	Standard
Internal buffer size	supplier dependent	supplier dependent	supplier dependent	supplier dependent
Access Times (typical)	supplier dependent	supplier dependent	supplier dependent	supplier dependent
Maximum Data Transfer Rates				
Writes	N/A	N/A	N/A	N/A
Reads	16x DVD/48x CD	16x DVD/48x CD	8x DVD/ 24x CD	8x DVD/ 24x CD

# DELL™ OPTIPLEX™ 790 TECHNICAL GUIDEBOOK - V 1.6

# OPTICAL DRIVES (CONT.)

DVD-ROM (CONT.)	МТ	DT	SFF	USFF	
Power Source	Power Source				
DC Power Requirements	12V, 5V	12V, 5V	5V	5V	
DC Current	1200mA (12V)/ 900mA (5V)	1200mA (12V)/ 900mA (5V)	800mA	800mA	
Environmental Operating C	Conditions (Non-Condensing	):			
Operating Temperature Range	5C to 50C	5C to 50C	5C to 50C	5C to 50C	
Relative Humidity Range	20% to 80% RH	20% to 80% RH	20% to 80% RH	20% to 80% RH	
Maximum Wet Bulb Temperature	29C	29C	29C	29C	
Altitude Range	-200 to 3048m	-200 to 3048m	-200 to 3048m	-200 to 3048m	
Environmental Non-Operating Conditions (Non-Condensing):					
Operating Temperature Range	-40C to 65C	-40C to 65C	-40C to 65C	-40C to 65C	
Relative Humidity Range	5% to 95% RH	5% to 95% RH	5% to 95% RH	5% to 95% RH	
Maximum Wet Bulb Temperature	38C	38C	38C	38C	
Altitude Range	-200 to 10600m	-200 to 10600m	-200 to 10600m	-200 to 10600m	

# DELL™ OPTIPLEX™ 790 TECHNICAL GUIDEBOOK - V 1.6

### MEDIA CARD READER (MCR)

NOTE: Dell 19 in 1 Media Card Reader (MCR) is supported via a F5 to F3 bay converter on the MT and DT and may require a slim line optical drive depending on selectable configuration. MCR is not available on the SFF and USFF chassis.

19 IN 1 MEDIA CARD READER	MT/DT				
External Dimensions inches/(centimeters) (With Bezel – W x H)	3.99/(10.13cm)/1.0/(2.54cm)				
Weight (max) pounds/kilograms	~155g				
Interface type and speed	USB 2.0, 480Mb/s				
Media Supported ( maximum capacity supported will vary by F	ash Media Types)				
Media Supported	CF I CF II Micro Drive (MD) Secure Digital (SD) SDHC Mini Secure Digital (mini-SD) Micro Secure Digital (Micro-SD)(with adapter) Multi Media Card (MMC) RS Multi Media Card (RS-MMC) Multi Media Card plus (MMC plus) RS Multi Media Card plus (RS-MMC plus) RS Multi Media Card plus (RS-MMC plus) Multi Media Card Micro(MMC Micro) (with adapter) Memory Stick (MS) Memory Stick (MS) Memory Stick Pro Duo (MS Pro Duo) Memory Stick Duo (MS-Duo) Memory Stick Micro(MS Micro)(M2) (with adapter) Smart Media (SM) xD				
Support Specification Versions:	Compact Flash type I/II Version 4.0 Smart Media (SM) Specification 2003 Multi Media Card (MMC) Specification 4.2 Secure Digital (SD) 2.0 Memory Stick Pro (MS-PRO) Specification 1.02 Memory Stick (MS) Specification 1.43 xD Specification 1.2				
Power Source					
Max Power Requirements	12V, 5V				
Supply Voltage Range	4.75V ~ 5.25V				
Power Consumption:	Standby less than 0.5mA @ 5.0VDC				
Environmental Operating Conditions (Non-Condensing):					
Operating Temperature Range	5C to 50C				
Relative Humidity Range	10% to 90% RH				
Environmental Non-Operating Conditions (Non-Condensing	g):				
Operating Temperature Range	-40C to 65C				
Relative Humidity Range	5% to 95% RH				

# **BIOS DEFAULTS**

System Configuration	Integrated NIC:	Enable
dyotom comigaration	USB Controller:	Enable
	Serial Port:	COM1
	SATA Operation:	AHCI
	USB Controller:	Enable USB Controller
	SMART Reporting:	Disable
	Diskette Drive:	Enable
		Enable (Front USB, Rear Dual USB, Rear
	Miscellaneous Devices:	Quad USB, PCI Slot)
	D. i	Enable (SATA-0, SATA-1, SATA-2, SATA
	Drives:	-3)
Video	Primary Video:	Auto
Video	1 mary video.	, ide
Performance	Multiple Core Support:	All
	Intel® SpeedStep™:	Enable
	C States Control:	Disable
	Limit CPUID Value:	Enable
	HyperThread control:	Enable
Vistoralization Compant	Vistoralizations	Cachia
Virtualization Support	Virtualization:	Enable
	VT for Direct I/O:	Disable
Socurity	Administrator Password:	Not set
Security	System Password:	Not set
	Password Changes:	Enable
	TPM Security:	Disable
	CPU XD Support:	Enable
	Computrace®:	Deactivate
	SATA-0 Password:	Not set
	CATA OT GOOWOIG.	1101 001
	40 P	D 0"
Power Management	AC Recovery:	Power Off
	Auto On Time:	Disable
	Deep Sleep Control:	Disable
	Fan Control Override:	Disable
	Wake on LAN:	Disable
Maintenance	Service Tag:	Set by the factory
Wantenance	Asset Tag:	Optional User Entry
	SERR Message:	Enable
	<u> </u>	
	Numlock LED:	Enable
	USB Emulation:	Enable
	Keyboard Errors:	Enable
	POST HotKeys:	Enable
	Fast Boot:	Thorough

### CHASSIS ENCLOSURE & VENTILATION REQUIREMENTS

### **ENCLOSURE VENTILATION**

If your enclosure has doors, they need to be of a type that allows at least 30% airflow through the enclosure (front and back).

### **ENCLOSURE MINIMUM CLEARANCE**

Leave a 10.2 cm (4 in.) minimum clearance on all vented sides of the computer to permit the airflow required for proper ventilation.


### RECOMMENDED ENCLOSURE

Do not install your computer in an enclosure that does not allow airflow. This restricts the airflow and impacts your computer's performance, possibly causing it to overheat.



### **OPEN DESK MINIMUM CLEARANCE**

If your computer is installed in a corner, on a desk, or under a desk, leave at least 5.1 cm (2 in.) clearance from the back of the computer to the wall to permit the airflow required for proper ventilation.



### REGULATORY COMPLIANCE AND ENVIRONMENTAL

Product related conformity assessment and regulatory authorizations including Product Safety, Electromagnetic Compatibility (EMC), Ergonomics, and Communication Devices relevant to this product may be viewed at <a href="https://www.dell.com/regulatory\_compliance">www.dell.com/regulatory\_compliance</a>. The Regulatory Datasheet for this product is located at <a href="http://www.dell.com/regulatory\_compliance">http://www.dell.com/regulatory\_compliance</a>.

Details of Dell's environmental stewardship program to conserve product energy consumption, reduce or eliminate materials for disposal, prolong product life span and provide effective and convenient equipment recovery solutions may be viewed at www.dell.com/environment. Product related conformity assessment, regulatory authorizations, and information encompassing Environmental, Energy Consumption, Noise Emissions, Product Materials Information, Packaging, Batteries, and Recycling relevant to this product may be viewed by clicking the Design for Environment link on the webpage.

### **OPTIPLEX 790 MT**

Component	Typical Configuration	High-end Configuration
CPU	Intel I3,3.3GHZ,2c SNB 65W	Intel I5,3.1GHZ , 4c SNB 95W
Memory	2G DDR3 1333MHz	2G DDR3 1333MHz(x2)
HDD (#, capacity)	250G 7200RPM SATA2	500G 7200RPM SATA2(x2)
RMSD	16X DVD+/-RW SATA HH	16X DVD+/-RW SATA HH
Graphics Adapter	Intel® HD Graphics Family	AMD Radeon HD6350

The Declared Noise Emission in accordance with ISO 9296 for the Dell OptiPlex 780 MT is as follows: (all values L<sub>WAd</sub> expressed in bels; 1 bel=10 decibels, re 10<sup>-12</sup> Watts)

Operating Mode	Typical Configuration Declared Sound Power (L <sub>WAd</sub> )	High-end Configuration Declared Sound Power (L <sub>WAd</sub> )
Idle	3.7	3.9
HDD Operating	3.9	3.9
90% CPU	3.8	4.0
ODD Operating	5.1	5.1

The Declared A-weighted Sound Pressure Level in decibels (re 2x10<sup>-5</sup> Pa), at Operator, Bystander, and Desk Side Positions are measured in accordance with ISO 7779 7.6.1, 7.6.2, and C.15.2 and declared in accordance with ISO 9296 for this product is as follows1:

Operating Mode	Typical Co	Typical Configuration Declared Sound Pressure (LpA)				onfiguration D (Lp		nd Pressure
	Tabl	e-Top	Floor-S	Standing	Table	е-Тор	Floor- Standing	
	Operator Position (LpA)	Bystander Position (LpA)	Operator Position (LpA)	Bystander Position (LpA)	Operator Position (LpA)	Bystander Position (LpA)	Operator Position (LpA)	By- stander Position (LpA)
Idle	26.5	24.2	21.0	21.2	26.8	24.3	20.9	21.4
HDD Operating	26.7	24.9	21.1	20.9	26.8	23.9	21.8	21.4
90% CPU	26.7	24.8	21.6	21.3	30.0	26.3	22.4	22.0
ODD Operating	39.7	35.8	36.6	36.1	40.7	36.0	35.4	33.5

<sup>&</sup>lt;sup>1</sup> All tests are conducted according to ISO 7779 and declared according to ISO 9296 except 90% CPU. For this mode, the system CPU was stressed at 90% utilization with no other peripheral device actively seeking. This test mode is not specified in ISO 7779, but was measured using the same microphone distances and measurement techniques defined for the other reported operating modes. <sup>2</sup> Declared Sound Power rounded to nearest tenth of a bel per ISO 9296 section 4.4.2

### **OPTIPLEX 790 DT**

Component	Typical Configuration	High-end Configuration
CPU	Intel I3,3.3GHZ,2c SNB 65W	Intel I5,3.1GHZ ,4c SNB 95W
Memory	2G DDR3 1333MHz	2G DDR3 1333MHz(x2)
HDD (#, capacity)	250G 7200RPM SATA2	500G 7200RPM SATA2
RMSD	16X DVD+/-RW SATA HH	16X DVD+/-RW SATA HH
Graphics Adapter	Intel® HD Graphics Family	AMD Radeon HD6350

The Declared Noise Emission in accordance with ISO 9296 for the Dell OptiPlex 780 DT is as follows: (all values  $L_{WAd}$  expressed in bels; 1 bel=10 decibels, re  $10^{-12}$  Watts)

Operating Mode	Typical Configuration Declared Sound Power (L <sub>WAd</sub> )	High-end Configuration Declared Sound Power (L <sub>WAd</sub> )
Idle	3.7	3.7
HDD Operating	3.6	3.8
90% CPU	4.1	4.4
ODD Operating	5.1	5.1

The Declared A-weighted Sound Pressure Level in decibels (re  $2x10^{-5}$  Pa), at Operator, Bystander, and Desk Side Positions are measured in accordance with ISO 7779 7.6.1, 7.6.2, and C.15.2 and declared in accordance with ISO 9296 for this product is as follows<sup>1</sup>:

Operating Mode	Typical Configuration Declared Sound Pressure (LpA)				High-end Co	onfiguration D (Lp		nd Pressure
	Tabl	е-Тор	Floor-S	Standing	Table	e-Top	Floor- Standing	
	Operator Position (LpA)	Bystander Position (LpA)	Operator Position (LpA)	Bystander Position (LpA)	Operator Position (LpA)	Bystander Position (LpA)	Operator Position (LpA)	By- stander Position (LpA)
Idle	24.6	20.7	20.5	19.5	24.9	22.5	21.0	20.9
HDD Operating	24.9	21.2	20.7	19.8	24.2	21.8	21.0	20.9
90% CPU	29.4	24.1	20.8	21.3	33.4	30.7	27.1	26.2
ODD Operating	42.2	36.8	35.1	34.7	41.2	37.2	35.5	33.5

<sup>&</sup>lt;sup>1</sup> All tests are conducted according to ISO 7779 and declared according to ISO 9296 except 90% CPU. For this mode, the system CPU was stressed at 90% utilization with no other peripheral device actively seeking. This test mode is not specified in ISO 7779, but was measured using the same microphone distances and measurement techniques defined for the other reported operating modes. <sup>2</sup> Declared Sound Power rounded to nearest tenth of a bel per ISO 9296 section 4.4.2

### **OPTIPLEX 790 SFF**

Component	Typical Configuration	High-end Configuration
CPU	Intel I3,3.3GHZ,2c SNB,65W	Intel I5,3.1GHZ ,4c SNB 95W
Memory	2G DDR3 1333MHz	2G DDR3 1333MHz(x2)
HDD (#, capacity)	250G 7200RPM SATA2	500G 7200RPM SATA2
RMSD	16X DVD+/-RW SATA HH	16X DVD+/-RW SATA HH
Graphics Adapter	Intel® HD Graphics Family	AMD Radeon HD6350

The Declared Noise Emission in accordance with ISO 9296 for the Dell OptiPlex 780 SFF is as follows: (all values L<sub>WAd</sub> expressed in bels; 1 bel=10 decibels, re 10<sup>-12</sup> Watts)

Operating Mode	Typical Configuration Declared Sound Power (L <sub>WAd</sub> )	High-end Configuration Declared Sound Power (L <sub>WAd</sub> )
Idle	3.6	3.9
HDD Operating	3.6	4.0
90% CPU	3.9	4.3
ODD Operating	4.6	4.6

The Declared A-weighted Sound Pressure Level in decibels (re 2x10<sup>-5</sup> Pa), at Operator, Bystander, and Desk Side Positions are measured in accordance with ISO 7779 7.6.1, 7.6.2, and C.15.2 and declared in accordance with ISO 9296 for this product is as follows<sup>1</sup>:

Operating Mode	Typical Configuration Declared Sound Pressure (LpA)				Ind Pressure High-end Configuration Declared Sound Pressur (LpA)			
	Tabl	е-Тор	Floor-S	Standing	Table-Top		Floor- Standing	
	Operator Position (LpA)	Bystander Position (LpA)	Operator Position (LpA)	Bystander Position (LpA)	Operator Position (LpA)	Bystander Position (LpA)	Operator Position (LpA)	Bystander Position (LpA)
Idle	25.3	21.6	19.6	18.6	29.4	25.8	22.1	21.4
HDD Operating	24.7	20.5	20.6	19.9	29.3	25.4	22.7	20.6
90% CPU	28.9	24.2	21.0	21.0	32.9	28.1	27.5	26.5
ODD Operating	36.9	30.6	29.5	27.7	38.0	32.4	33.2	29.6

<sup>&</sup>lt;sup>1</sup> All tests are conducted according to ISO 7779 and declared according to ISO 9296 except 90% CPU. For this mode, the system CPU was stressed at 90% utilization with no other peripheral device actively seeking. This test mode is not specified in ISO 7779, but was measured using the same microphone distances and measurement techniques defined for the other reported operating modes. <sup>2</sup> Declared Sound Power rounded to nearest tenth of a bel per ISO 9296 section 4.4.2

### **OPTIPLEX 790 USFF**

Component	Typical Configuration
CPU	Intel I3,3.3GHZ,2c SNB 65W
Memory	1G DDR3 1333MHz
HDD (#, capacity)	250G 7200RPM SATA2
RMSD	8X 12.7 SATA DVDRW
Graphics Adapter	Intel® HD Graphics Family

The Declared Noise Emission in accordance with ISO 9296 for the Dell Optiplex 780 USFF is as follows: (all values  $L_{WAd}$  expressed in bels; 1 bel=10 decibels, re  $10^{-12}$  Watts)

Operating Mode	Typical Configuration Declared Sound Power (L <sub>WAd</sub> )		
Idle	3.7		
HDD Operating	3.7		
90% CPU	4.3		
ODD Operating	4.7		

The Declared A-weighted Sound Pressure Level in decibels (re 2x10<sup>-5</sup> Pa), at Operator, Bystander, and Desk Side Positions are measured in accordance with ISO 7779 7.6.1, 7.6.2, and C.15.2 and declared in accordance with ISO 9296 for this product is as follows<sup>1</sup>:

Operating Mode	Typical Configuration Declared Sound Pressure (LpA)				
	Table-Top		Floor-Standing		
	Operator Position (LpA)	Bystander Position (LpA)	Operator Position (LpA)	Bystande r Position (LpA)	
Idle	29.8	27.5	22.3	21.6	
HDD Operating	30.8	29.2	21.9	21.5	
90% CPU	36.3	34.9	26.4	25.0	
ODD Operating	39.3	34.7	31.6	29.3	

<sup>&</sup>lt;sup>1</sup> All tests are conducted according to ISO 7779 and declared according to ISO 9296 except 90% CPU. For this mode, the system CPU was stressed at 90% utilization with no other peripheral device actively seeking. This test mode is not specified in ISO 7779, but was measured using the same microphone distances and measurement techniques defined for the other reported operating modes. <sup>2</sup> Declared Sound Power rounded to nearest tenth of a bel per ISO 9296 section 4.4.2